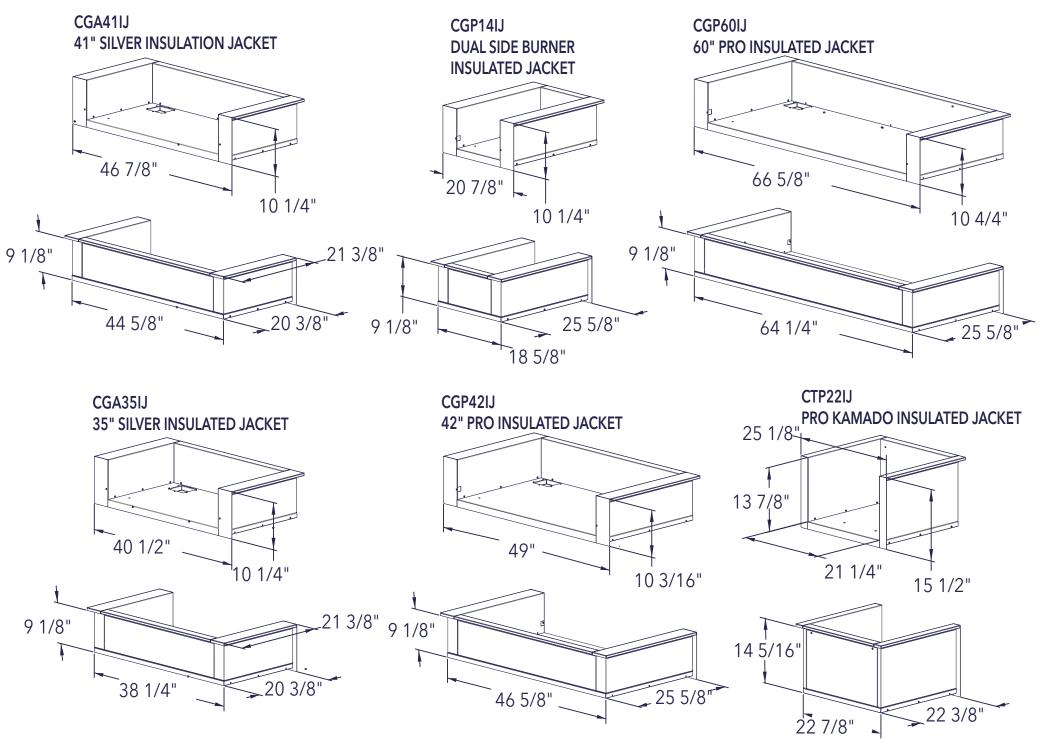
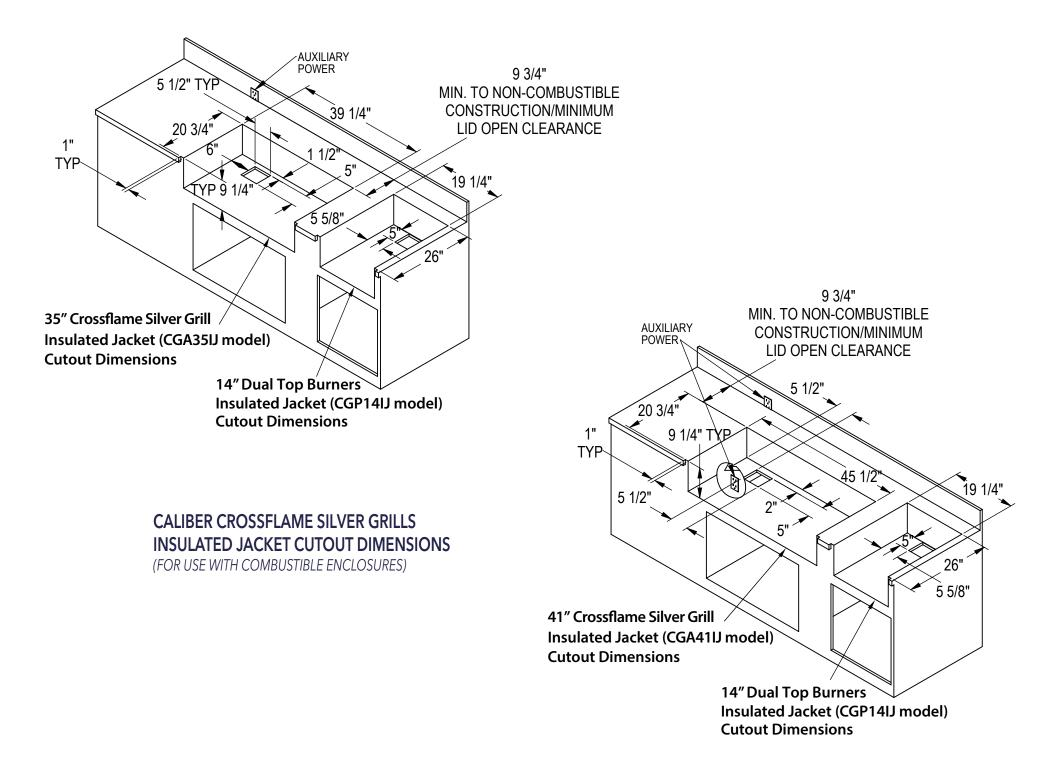
CALIBER INSULATED JACKET PRODUCT DIMENSIONS: (FOR USE WHEN BUILDING INTO COMBUSTIBLE ENCLOSURES)



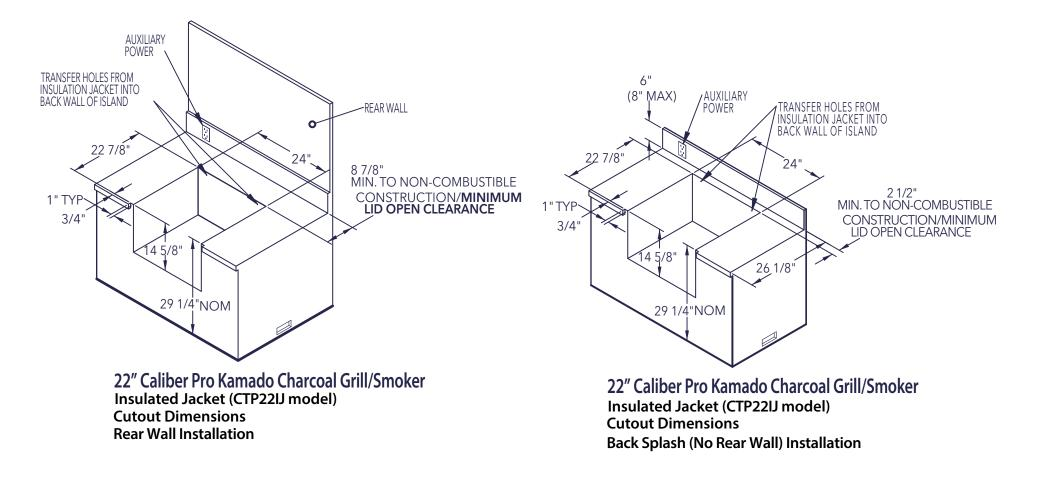
CALIBER CROSSFLAME PRO GRILLS INSULATED JACKET CUTOUT DIMENSIONS (FOR USE WITH COMBUSTIBLE ENCLOSURES)

7 3/8" 6" AUXILIARY POWER AUXILIARY 4 1/2" MIN. TO NON-COMBUSTIBLE POWER CONSTRUCTION/MINIMUM 26" 65 1/4" 4 1/2" MIN. TO NON-COMBUSTIBLE LID OPEN CLEARANCE CONSTRUCTION/MINIMUM LID OPEN CLEARANCE 26" 47 1/2" 1" . TYP-19 1/4" 6" TYP 9 1/4" `5" 9 1/4" TYP 6 1/4" 60" Crossflame Pro Grill 42" Crossflame Pro Grill Insulated Jacket (CGP60IJ model) Insulated Jacket (CGP42IJ model) **Cutout Dimensions Cutout Dimensions** 14" Dual Top Burners Insulated Jacket (CGP14IJ model)

Cutout Dimensions



CALIBER™ PRO KAMADO GRILLS INSULATED JACKET - MODEL CTP22IJ CUTOUT DIMENSIONS - (FOR USE WITH COMBUSTIBLE ENCLOSURES)





Caliber Pro Kamado Build-In Leg Kit (model CTPLK) recommended. The dual legs have been specially designed for the Caliber Pro Kamado Grill for build-in installations to prevent movement and can be securely mounted down to island deck

